



ZELA / SJX / JONQUIL / ELSA



#### CONTENTS

Introduction	04
Options	06
SJX Beam	30
Zela Beam	10
Jonquil Beam	12
Elsa Beam	14
Beam Tables	16
SJX Beam Specification	18
Zela Beam Specification	20
Jonquil Beam Specification	
Elsa Beam Specification Triangular End Frame	24
Elsa Beam Specification Angled End Frame	26
Fabric Options	28

#### INTRODUCTION

Multi-purpose beam seating is perfect for contract, public and corporate environments. Whether for a waiting areas or receptions, with configurable chair and table options on a beam, you can fill any space perfectly with comfy, durable seats. Our ranges have options including upholstered seats and backs, wood veneer seats and backs, stylish table tops, optional arms, floor fixings and are all available in a choice of finishes and colours.

Some of our most popular visitor chairs are available as beam seating, making them ideal for public access environments. If you struggle to find chairs for compact areas like corridors or small spaces, beam seating chairs are an ideal solution.

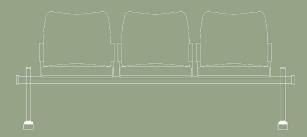
All our Beam Products carry a two year guarantee.





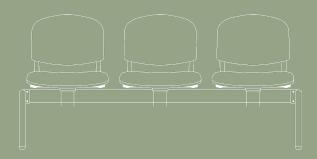
#### OPTIONS

Our Beam range consists of four styles that combines versatility with strong design features, to fit with confidence into any corporate or public waiting areas, healthcare or educational environments.



### SJX BEAM

SJX Beam is available as two, three, four or five seats with table configurations and optional arms for comfort



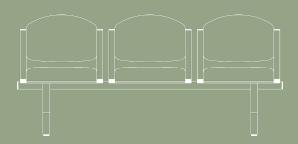
### JONQUIL BEAM

Jonquil Beam is available as two, three or four seats with table configurations and optional arms for comfort



### ZELA BEAM

Zela Beam is available as two, three, four or five seats with table configurations and optional arms for comfort.



### ELSA BEAM

Elsa Beam is available as two, three or four seats with table configurations and a choice of triangular or angular end frames for a modern look and premium feel.





## SJX BEAM SEATING

### SYNOPSIS

SJX Beam is the perfect seating solution for a variety of applications, with fully upholstered, mesh back and upholstered seat or plastic seat and back options and four coloured plastics. The shape of the seat back promotes good posture for long periods of sitting, preventing back ache. For areas with high traffic, alternative floor fixing end frames are offered to allow for units to be bolted to the floor for health and safety reasons. SJX Beam is available as two, three, four or five seats with table configurations.





## ZELA BEAM SEATING

### SYNOPSIS

Zela Beam is a versatile and comfortable, modern polypropylene conference seat, which utilises the very latest moulding techniques, with fully upholstered, upholstered seat or plastic seat and back options, and the opportunity to choose from a selection of eight coloured plastics to personalise your space. This hard wearing, elegant and versatile, Beam Seating range is perfect for small reception areas, large waiting rooms and transport lounges. Zela Beam is available as two, three, four or five seats with table configurations.





## JONQUIL BEAM SEATING

### SYNOPSIS

Jonquil Beam applies itself to several environments. Ideal in a number of healthcare settings including public seating areas, waiting rooms, reception areas, corridors, doctor's surgeries and clinics. Choose from fully upholstered, beech veneer back with upholstered seat, beech veneer seat and back or plastic seat and back that's available in four colours. The seat and back design is generously contoured, and when upholstered with high-density foam, the padding provides good comfort during prolonged use. Jonquil Beam is available as two, three or four seats with table configurations.





## ELSA BEAM SEATING

### SYNOPSIS

Elsa Beam is a premium and robust beam system that lends the design from our Heavy Duty chair range for a secure and comfortable waiting room row seat. The units are ideal for hospital and medical reception rooms, waiting areas and other public area environments. The fully upholstered CMHR foam back is offered in high, full and three-quarter size with a similarly upholstered seat for ultra-comfort for long periods of sitting. Elsa Beam is available as two, three or four seats with table configurations and a choice of a triangular frame or angular frame for a modern look and premium feel. Triangular Frames can be floor mounted.





## BEAM TABLES

### SYNOPSIS

When configuring your Beam Seating, you may want to think about adding a table. Tables with a rectangular footprint can be fitted at either side, between seats or in the centre of the beam. This will add a flat surface where patrons can place their belongings or drinks, and magazines and leaflets could be positioned there for general reading. Tables are available in any of our standard MFC wood grain or coloured Laminate finishes to match other specified furniture or surroundings. All our MFC and Laminate finishes are available to view online at www.gof.co.uk. Alternatively contact our Sales Team for one of our Wood and Metal Sample Packs.



## SJX BEAM SEATING

#### SPECIFICATION

Available in a Variety of Fully Upholstered, Mesh Back or Plastic Versions.

Optional Arms Available. Complements our SJX Chair Range.

End Frames Available in Black (Standard) or Polished Chrome (Surcharge).

#### PLASTIC COLOURS

SJX Beam is Available in Four Plastic Colour Options









White

lue

Black

Product Code	No. of Seats	Table	Upholstered / Mesh / Plastic	Overall Height	Seat Height	Depth	Width
SJXB2SU	2	No	Fully Upholstered	685	460	600	1260
SJXB3SU	3	No	Fully Upholstered	685	460	600	1880
SJXB4SU	4	No	Fully Upholstered	685	460	600	2490
SJXB5SU	5	No	Fully Upholstered	685	460	600	2980
SJXB2STU	2	Yes	Fully Upholstered	685	460	600	1880
SJXB3STU	3	Yes	Fully Upholstered	685	460	600	2490
SJXB4STU	4	Yes	Fully Upholstered	685	460	600	2980
SJXB2SM	2	No	Mesh Back & Upholstered Seat	685	460	600	1260
SJXB3SM	3	No	Mesh Back & Upholstered Seat	685	460	600	1880
SJXB4SM	4	No	Mesh Back & Upholstered Seat	685	460	600	2490
SJXB5SM	5	No	Mesh Back & Upholstered Seat	685	460	600	2980
SJXB2STM	2	Yes	Mesh Back & Upholstered Seat	685	460	600	1880
SJXB3STM	3	Yes	Mesh Back & Upholstered Seat	685	460	600	2490
SJXB4STM		Yes	Mesh Back & Upholstered Seat	685	460	600	2980
SJXB2SP		No	Plastic Seat & Back	685	460	600	1260
SJXB3SP	3	No	Plastic Seat & Back	685	460	600	1880
SJXB4SP	4	No	Plastic Seat & Back	685	460	600	2490
SJXB5SP	5	No	Plastic Seat & Back	685	460	600	2980
SJXB2STP	2	Yes	Plastic Seat & Back	685	460	600	1880
SJXB3STP	3	Yes	Plastic Seat & Back	685	460	600	2490
SJXB4STP	4	Yes	Plastic Seat & Back	685	460	600	2980



## ZELA BEAM SEATING

#### SPECIFICATION

Available in a Variety of Fully Upholstered, Mesh Back or Plastic Versions.

Optional Arms Available. Complements our Zela Chair Range.

End Frames Available in Black (Standard) or Polished Chrome (Surcharge).

### PLASTIC COLOURS

Zela Beam is Available in Six Plastic Colour Options













Product Code	No. of Seats	Table	Upholstered / Mesh / Plastic	Overall Height	Seat Height	Depth	Width
ZLB2BP	2	No	Fully Upholstered	685	450	600	1260
ZLB3BP	3	No	Fully Upholstered		450	600	1880
ZLB4BP	4	No	Fully Upholstered		450	600	2490
ZLB5BP	5	No	Fully Upholstered	685	450	600	2980
ZLB2TBP	2	Yes	Fully Upholstered	685	450	600	1880
ZLB3TBP	3	Yes	Fully Upholstered	685	450	600	2490
ZLB4TBP	4	Yes	Fully Upholstered	685	450	600	2980
ZLB2SP	2	No	Plastic Back & Upholstered Seat	685	450	600	1260
ZLB3SP	3	No	Plastic Back & Upholstered Seat	685	450	600	1880
ZLB4SP	4	No	Plastic Back & Upholstered Seat	685	450	600	2490
ZLB5SP	5	No	Plastic Back & Upholstered Seat	685	450	600	2980
ZLB2TSP	2	Yes	Plastic Back & Upholstered Seat	685	450	600	1880
ZLB3TSP	3	Yes	Plastic Back & Upholstered Seat	685	450	600	2490
ZLB4TSP	4	Yes	Plastic Back & Upholstered Seat	685	450	600	2980
ZLB2SX	2	No	Plastic Seat & Back	685	450	600	1260
ZLB3SX	3	No	Plastic Seat & Back	685	450	600	1880
ZLB4SX	4	No	Plastic Seat & Back	685	450	600	2490
ZLB5SX	5	No	Plastic Seat & Back	685	450	600	2980
ZLB2TSX	2	Yes	Plastic Seat & Back	685	450	600	1880
ZLB3TSX	3	Yes	Plastic Seat & Back	685	450	600	2490
ZLB4TSX	4	Yes	Plastic Seat & Back	685	450	600	2980



## JONQUIL BEAM SEATING

#### SPECIFICATION

Available in a Variety of Fully Upholstered, Beech Veneer or Plastic Versions.

Optional Arms Available. Complements our Jonquil Chair Range.

End Frames Available in Black (Standard) or Polished Chrome (Surcharge).

#### PLASTIC COLOURS

Jonquil Beam is Available in Four Plastic Colour Options









Black

ck Grey Burgundy N

Product Code	No. of Seats	Table	Upholstered / Mesh / Plastic	Overall Height	Seat Height	Depth	Width
JONB2SU	2	No	Fully Upholstered	625	490	600	1180
JONB3SU	3	No	Fully Upholstered	625	490	600	1750
JONB4SU	4	No	Fully Upholstered	625	490	600	2320
JONB2STU	2	Yes	Fully Upholstered	625	490	600	1750
JONB3STU	3	Yes	Fully Upholstered	625	490	600	2320
JONB2SUV	2	No	Beech Veneer Back & Upholstered Seat	625	490	600	1180
JONB3SUV	3	No	Beech Veneer Back & Upholstered Seat	625	490	600	1750
JONB4SUV	4	No	Beech Veneer Back & Upholstered Seat	625	490	600	2320
JONB2STUV	2	Yes	Beech Veneer Back & Upholstered Seat	625	490	600	1750
JONB3STUV	3	Yes	Beech Veneer Back & Upholstered Seat	625	490	600	2320
JONB2SV	2	No	Beech Veneer Seat & Back	625	490	600	1180
JONB3SV	3	No	Beech Veneer Seat & Back	625	490	600	1750
JONB4SV	4	No	Beech Veneer Seat & Back	625	490	600	2320
JONB2STV	2	Yes	Beech Veneer Seat & Back	625	490	600	1750
JONB3STV	3	Yes	Beech Veneer Seat & Back	625	490	600	2320
JONB2SP	2	No	Plastic Seat & Back	625	490	600	1180
JONB3SP	3	No	Plastic Seat & Back	625	490	600	1750
JONB4SP	4	No	Plastic Seat & Back	625	490	600	2320
JONB2STP	2	Yes	Plastic Seat & Back	625	490	600	1750
JONB3STP	3	Yes	Plastic Seat & Back	625	490	600	2320



## ELSA BEAM SEATING

### TRIANGULAR END FRAME

#### SPECIFICATION

Available in a Variety of Seat and Table Combinations.

Optional Arms Available. Complements our Heavy Duty Chair Range.

End Frames Available in Black. Grey. Silver and White (Standard) or Polished Chrome (Surcharge).

#### FRAME COLOURS

Elsa Beam is Available in Five Colour Frame Options









Product Code	No. of Seats	Table	Upholstered / Mesh / Plastic	Overall Height	Seat Height	Depth	Width
EHR2	2	No	Fully Upholstered with High Back	655	460	590	1225
EHR3	3	No	Fully Upholstered with High Back	655	460	590	1835
EHR4	4	No	Fully Upholstered with High Back	655	460	590	2445
EHR2T	2	Yes	Fully Upholstered with High Back	655	460	590	1225
EHR3T	3	Yes	Fully Upholstered with High Back	655	460	590	1835
EFR2	2	No	Fully Upholstered with Full Back	655	460	590	1225
EFR3	3	No	Fully Upholstered with Full Back	655	460	590	1835
EFR4	4	No	Fully Upholstered with Full Back	655	460	590	2445
EFR2T	2	Yes	Fully Upholstered with Full Back	655	460	590	1225
EFR3T	3	Yes	Fully Upholstered with Full Back	655	460	590	1835
EQR2	2	No	Fully Upholstered with 3/4 Back	655	460	590	1225
EQR3	3	No	Fully Upholstered with 3/4 Back	655	460	590	1835
EQR4	4	No	Fully Upholstered with 3/4 Back	655	460	590	2445
EQR2T	2	Yes	Fully Upholstered with 3/4 Back	655	460	590	1225
EQR3T	3	Yes	Fully Upholstered with 3/4 Back	655	460	590	1835



### ELSA BEAM SEATING

### ANGLED END FRAME

#### SPECIFICATION

Available in a Variety of Seat and Table Combinations.

Optional Arms Available. Complements our Heavy Duty Chair Range.

End Frames Available in Black, Grey, Silver and White (Standard) or Polished Chrome (Surcharge).

#### FRAME COLOURS

Elsa Beam is Available in Five Colour Frame Options











 Product Code
 No. of Seats
 Table
 Upholstered / Mesh / Plastic
 Overall Height
 Seat Height
 Depth

 EHA2
 2
 No
 Fully Upholstered with High Back
 655
 460
 590

 EHAR3
 3
 No
 Fully Upholstered with High Back
 655
 460
 590

 EHA4
 4
 No
 Fully Upholstered with High Back
 655
 460
 590

 EHA2T
 2
 Yes
 Fully Upholstered with High Back
 655
 460
 590

 EHA3T
 3
 Yes
 Fully Upholstered with Full Back
 655
 460
 590

 EFA2
 2
 No
 Fully Upholstered with Full Back
 655
 460
 590

 EFA3
 3
 No
 Fully Upholstered with Full Back
 655
 460
 590

 EFA4
 4
 No
 Fully Upholstered with Full Back
 655
 460
 590

 EFA2T
 2
 Yes
 Fully Upholstered with Full Back
 655
 460
 590





## FABRIC OPTIONS

personality and add life to reception rooms, waiting areas and other public vinyl's that contain anti-bacterial and anti-microbial agents, which are designed











# NEED IT DIGITAL?

Visit our brand new website which features High Resolution Imagery, Specification Sheets and CAD Blocks of all our Ranges.

WWW.GOF.CO.UK





#### GRESHAM OFFICE FURNITURE

Platinum Park, Lynstock Way, Bolton BL6 4SA Tel: 01204 664422 • Fax: 01204 664433 Email: info@gof.co.uk

65 Clerkenwell Road, London EC1R 5BL Tel: 020 7242 5709 Email: londonshowroom@gof.co.uk

www.got.co.uk